Design and Placement of Bins and Signs for Sorting Accuracy Kate Binder **Bell's Brewery** DE michiganrecyclingcoalition

ONNECTING

LOSING


DOTS

ELO

36TH ANNUAL CONFERENCE& STATEOFRECYCLING

MAY 15-17, 2018 KALAMAZOO RADISSON

You never forget your first waste audit





Findings from the Literature




Signage Placement





Signage Content



Signage Content





Signage Content







Bin Design - Aesthetics





Bin Design - Openings






Bin Placement – Close Proximity



Bin Placement – All areas of consumption?





Designing a Best Practice System

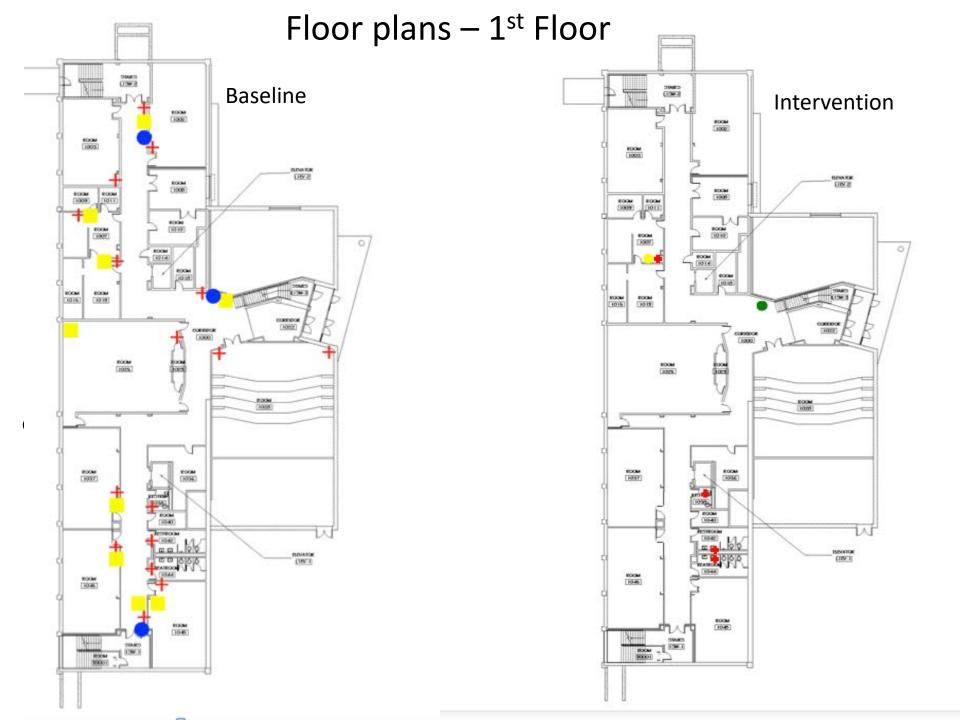
- Aesthetic bins
- Close proximity
- Shaped openings
- Directional signage mounted above openings
- Centrally located, no other options

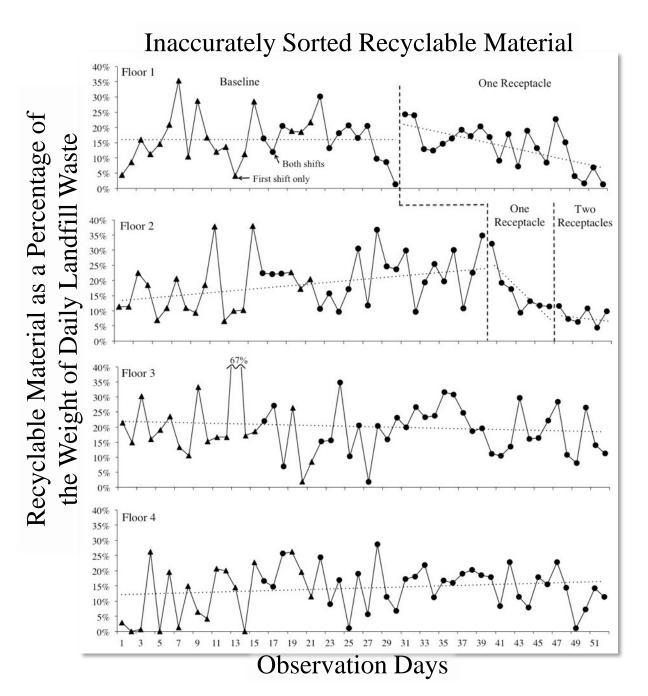


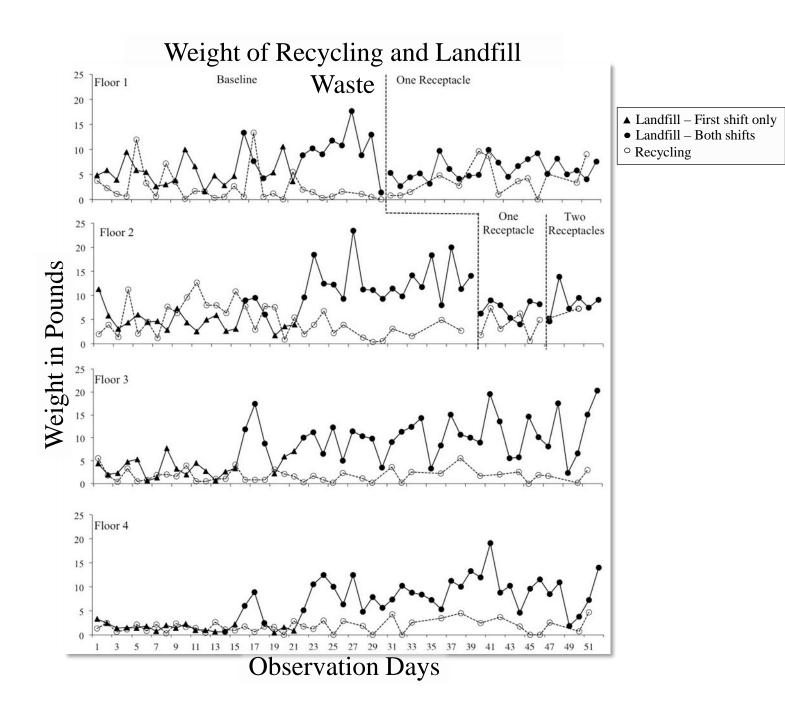
Researching a Best Practice System

- Measures:
 - Weight of landfill
 - Weight of recycling
 - Weight of recycling found in landfill
- Progressive implementation



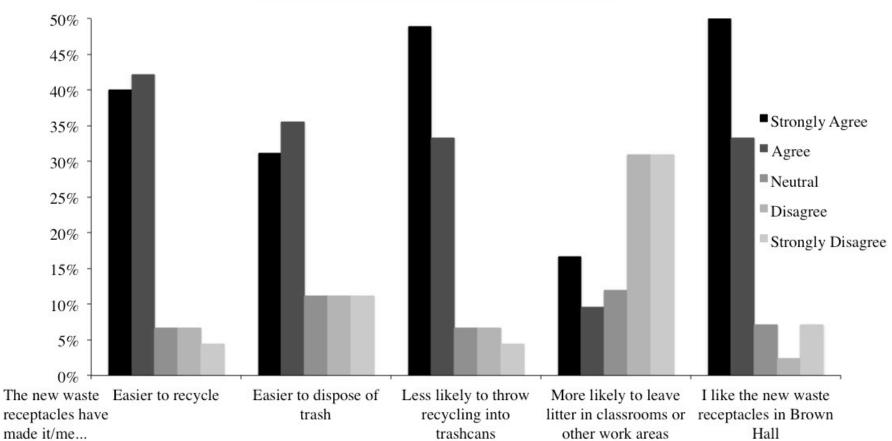






Results






Social Validity Survey Results

Arcadia Creek Festival Site



Bell's Brewery Offices





Bell's Brewery Offices



Bell's Eccentric Cafe





Questions?

Kate Binder 269-598-4808 kbinder@bellsbeer.com

